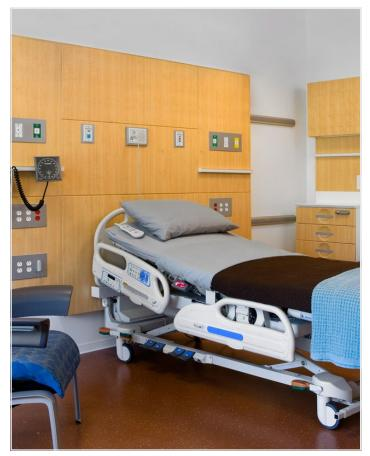

### **THE FUTURE IS ON®**



# **lev-lok**® Modular Wiring Device System SELECTION GUIDE

The safer and more efficient solution for modern building electrical systems.







# lev-lok<sup>®</sup>

USE OTHEY WITH

LEVITON IN SERIES

RECEPTACLES.


125V 20A MAX. NOT FOR CURRENT

INTERPUTION.

THE COUS A

The PERFECT productivity solution for electrical construction and maintenance applications.

# SIMPLE & SECURE



Install Wiring Module



3Statat


**Connect Wiring Device** Simply push and twist to lock



**Finish Installation** 

# The Challenge

The rapid change in technology has made it difficult for architects, engineers, and contractors to design and build structures that meet both current and future requirements, especially when it comes to the building's electrical distribution system. The pressure to compress timelines on these types of construction projects has become even greater.



# The Solution

The Lev-Lok® modular wiring device system addresses the above challenges. The installation and commissioning of Lev-Lok wiring devices is significantly faster and easier than conventional wiring devices. This not only allows electrical construction projects to be completed faster, but also significantly lowers the risk of incorrect installation that results in costly rework and extended timelines.

But the benefits don't stop there. The Lev-Lok modular wiring device system makes it just as fast and easy to upgrade or replace wiring devices to meet future needs, whether it is related to reconfiguration for changing requirements, or updating to new technology as it becomes available.

# A COMPLETE PORTFOLIO



Receptacles Standard Duplex and Decora Plus™, GFCI, USB & Surge Protective



Switches Toggle and Decora Plus™



Sensors PIR



# Extra Heavy-Duty and Heavy-Duty Hospital Grade Receptacles

- Available in standard, tamper-resistant, power indication, illuminated, and isolated ground versions of both our conventional and Decora Plus™ duplex platforms
- Wiring modules available in several colors for easy circuit identification: white (normal power), red (for emergency circuits) and orange (for isolated ground circuits)
- Constructed with impact-resistant thermoplastic nylon and one-piece wraparound straps assuring maximum durability
- No exposed live parts makes changeout safer and quicker



# Extra Heavy-Duty and Heavy-Duty Specification Grade Receptacles

- Available in standard, tamper-resistant, and isolated ground versions of both our conventional and Decora Plus<sup>™</sup> duplex platforms
- Constructed with impact-resistant thermoplastic nylon and one-piece wraparound straps assuring maximum durability
- Grounding clip permanently secured to strap makes for most reliable ground connection
- Permanently marked "controlled" devices enable compliance with energy standards for buildings such as ASHRAE 90.1 and California's Title 24

### CONTROLLED RECEPTACLES



Marked "Controlled" Receptacles for use with plug load control systems



# Extra Heavy-Duty SmartLockPRO® GFCI Receptacles

- Patented lockout feature prevents RESET if the GFCI is miswired or the circuit is no longer functioning properly
- Industry exclusive wraparound strap provides greater support for receptacles, especially in physically harsh environments
- Advanced engineering polymer face provides superior chemical and impact resistance
- The only GFCI modular wiring device on the market with feed-through terminals for protecting downstream receptacles





# Heavy-Duty Commercial Specification Grade and Hospital Grade USB Receptacles

- Type A/A USB Ports have a combined total of 3.6A of charging power
- Type A/C USB Ports have a combined total of 5.1 A charging power, providing faster charging and aligning with emerging standards for most mobile devices
- USB ports optimally spaced for simultaneous use, easy maneuvering and reduced USB cable stress
- Impact and chemical resistant PBT face ensures a long service life, even in punishing public spaces

### INDUSTRY EXCLUSIVE

Our Lev-Lok® GFCI's feature feed-through terminals for downstream protection





# Introducing the "Clean" Switch and Wallplate

To help combat the spread of germs in public facilities, Leviton has developed antimicrobial treated wiring devices to help keep the surfaces of our switches and wallplates cleaner.

Learn more at: leviton.com/antimicrobial

# Heavy-Duty Surge Protective Receptacles

MT838-B


- Provides for point-of-use protection of computers and other office equipment
- Indicator light provides visual indication that equipment is being protected
- Available audible alarm for hidden locations (can be silenced)
- Wide variety of color options aid in identifying different types of equipment or applications
- Tamper-resistant shutters provide an extra level of safety against electrical injury as specified by the National Electrical Code

# Extra Heavy-Duty Switches

- Available in toggle and Decora Plus<sup>™</sup> platforms, in either single pole or 3-way options
- Illuminated and tamper-resistant toggle versions
   also available
- Heavy gauge galvanized steel mounting strap provides extra durability for use in physically abusive environments
- Toggle switches available with antimicrobial treated touch surfaces to reduce the growth of harmful bacteria on the device

## AN EXTRA LAYER OF PROTECTION







MDS10-IDT



# **Occupancy Sensors**

- Provide automatic lighting control for energy saving and convenience in a variety of commercial applications
- Fits in standard wallbox and replaces single pole wall switch gangable with other units
- Available in Passive Infrared (PIR)
- Low-profile design eliminates obtrusive "scanning-device" look
- Uses Decora<sup>®</sup> and Decora Plus<sup>™</sup> wallplates and coordinates with Leviton's popular line of Decora<sup>®</sup> wiring devices



# Wiring Modules

- Wiring modules are keyed to prevent miswiring
- Available with stranded or solid wire leads
- Available in 1-gang (1 module) and 2-gang (2-modules)
- Receptacle wiring modules available in several colors for easy "specialty" circuit identification
- Switch/sensor wiring modules have color coded leads for ease of installation
- All wiring modules have circuit ID lables for convenient marking

#### **TESTING SIMPLIFIED**

# Lev-Lok<sup>®</sup> Circuit Analyzer

The Lev-Lok® Circuit Analyzer helps in testing the circuit prior to installing Lev-Lok Receptacles. Simply connect the receptacle wiring module to the circuit analyzer and you will be able to confirm that wiring is correct, or identify a wiring problem.

- Easy to read indicator lights reveal 5 common wiring issues: Open hot, Open ground, Open neutral, Hot/ground reverse, Hot/neutral reverse
- Compact ergonomic design includes comfort grip and built-in keyhole for lanyard attachment



• cCSAus Listed

## Lev-Lok® Hospital Grade Receptacles

FED SPEC RATED

Style	Description	Rating	Default Cat. Number	Color Options	
	Extra Heavy-Duty	15 A	M8200	default (Brown),	
	Extra neavy-Duty	20 A	M8300	-I, -W, -E, -B, -GY, -R, -T	
	Extra Heavy-Duty, Tamper-Resistant	15 A	M8200-SG	default (Brown),	
		20 A	M8300-SG	I, W, E, B, G, R, T	
	Extra Heavy-Duty, MRI	15 A	MRI15	-l, -W, -GY, -R, -T	
	Extra heavy-Duty, MKI	20 A	MRI20	-1, -w, -01, -K, -1	
	Heavy-Duty	15 A	M8200-H	default (Brown),	
	neavy-Duty	20 A	M8300-H	I, W, E, B, GY, R, T	
	Heavy-Duty, Tamper-Resistant	15 A	MT820	default (Brown),	
Conventional	Heavy-Duty, Tamper-Resistant	20 A	MT830	-I, -W, -E, -B, -GY, -R, -T	
OIIVEIILIOIIAL	Extra Heavy-Duty, Illuminated	15 A	M8200-IL		
	Extra Heavy-Duty, Indifinitated	20 A	M8300-IL	I, W, G, R, T	
	Extra Heavy-Duty, Illuminated,	15 A	MT820-IL		
	Tamper-Resistant	20 A	MT830-IL	I, W, G, R, T	
	Extra Heavy-Duty, Power Indication	15 A	M8200-PL		
	Extra Heavy-Duty, Power Indication	20 A	M8300-PL	I, W, G, R, T	
	Lipping Duty logisted Cround	15 A	M8200-IG	default (Orange),	
	Heavy-Duty, Isolated Ground	20 A	M8300-IG	I, W, E, G, R, T	
	Heavy-Duty, Isolated Ground,	15 A	MT820-IG	default (Orange),	
	Tamper-Resistant	20 A	MT830-IG	I, W, E, G, R, T	
	Future Liegung Distric	15 A	M1626-HG	0 (Brown),	
	Extra Heavy-Duty	20 A	M1636-HG	I, W, E, B, G, R, T	
	Futre Llegue Duty Temper Desistant	15 A	MT162-HG	I, W, G, R	
	Extra Heavy-Duty, Tamper-Resistant	20 A	MT163-HG	I, W, G, R, T	
	Francisco Dentro Illuncia etc.d	15 A	M1626-IL		
	Extra Heavy-Duty, Illuminated	20 A	M1636-IL	I, W, G, R, T	
)ecora	Extra Heavy-Duty, Illuminated,	15 A	MT162-IL		
lus™	Tamper-Resistant	20 A	MT163-IL	I, W, G, R, T	
		15 A	M1626-PL		
	Extra Heavy-Duty, Power Indication	20 A	M1636-PL	I, W, G, R, T	
	Lloover Duty loolated Crowned	15 A	MD820-IG	default (Orange),	
	Heavy-Duty, Isolated Ground	20 A	MD830-IG	I, W, E, G, R, T	
	Heavy-Duty, Isolated Ground,	15 A	MDT82-IG	default (Brown),	
	Tamper-Resistant	20 A	MDT83-IG	I, W, E, G, R, T	



M8300-W





MT162-ILR

# Mating Wallplates

Leviton's wallplate selection includes multiple configurations, available in standard, midway and oversize dimensions. Materials include nylon, plastic, and metal (stainless steel, brass, and aluminum).



Must use with MSTWL series wiring modules (sold separately) - see back cover for details

#### **COLOR LEGEND**

Brown	lvory	White	Black	Blue	Gray	Red	Lt. Almond	Green
base cat no	I	W	E	B or U or BU	GY or G	R	Т	N or GN

Base color is Brown, for other colors add the appropriate color indicator to the base catalog number - Ex: M1626-HGW

# Lev-Lok<sup>®</sup> Industrial Specification Grade Receptacles FED SPEC RATED

Style	Description	Rating	Default Cat. Number	Color Options		
	Extra Heavy Duty	15 A	M5262	default (Brown),		
	Extra Heavy-Duty	20 A	M5362	-I, -W, -E, -B, -GY, -R, -T		
	Extra Haavay Duty, Tamper Desistant	15 A	M5262-SG	default (Brown),		
	Extra Heavy-Duty, Tamper-Resistant	20 A	M5362-SG	I, W, E, B, G, R, T		
	Home Duty	15 A	M5262-S	default (Brown), I, W, B,		
	Heavy-Duty	20 A	M5362-S	GY (place before S), R, T		
	Haavy Duty Tamper Pesistant	15 A	MT562-S	default (Brown),		
	Heavy-Duty, Tamper-Resistant	20 A	MT563-S	I, W, E, B, GY, R, T		
	Heavy-Duty, Split-Circuit	15 A	M5262-SC	default (Brown),		
	Heavy-Duty, Split-Circuit	20 A	M5362-SC	I, W, E, B, G, R, T		
	Heavy-Duty, Split-Circuit,	15 A	MT562-SC	default (Brown),		
	Tamper-Resistant	20 A	MT563-SC	I, W, E, B, G, R, T		
Conventional	Llasury Duty lealated Cround	15 A	M5262-IG	default (Orange),		
	Heavy-Duty, Isolated Ground	20 A	M5362-IG	I, W, E, G, R, T		
	Heavy-Duty, Isolated Ground,	15 A	MT562-IG	default (Orange),		
	Tamper-Resistant	20 A	MT563-IG	I, W, E, G, R, T		
	Heavy-Duty, Split-Circuit, Permanently	15 A	M5262-1C	default (Brown),		
	Marked Controlled, 1 receptacle	20 A	M5362-1C	I, W, E, B, G, R, T		
	Heavy-Duty, Split-Circuit, Permanently	15 A	MT562-1C	default (Brown),		
	Marked Controlled, 1 receptacle, Tamper-Resistant	20 A	MT563-1C	I, W, E, B, G, R, T		
	Heavy-Duty, Permanently Marked	15 A	M5262-2S*	default (Brown),		
	Controlled, 2 receptacles	20 A	M5362-2S*	I, W, E, U, G, R, T, N		
	Heavy-Duty, Permanently Marked	15 A	MT562-2S*	default (Brown),		
	Controlled, 2 receptacles, Tamper-Resistant	20 A	MT563-2S*	I, W, E, U, G, R, T, N		
	Harves Dutes	15 A	M1626	default (Brown),		
	Heavy-Duty	20 A	M1636	-I, -W, -E, -B, -GY, -R, -T		
	Hanna Duta Tana an Daalatant	15 A	MT162	default (Brown),		
	Heavy-Duty, Tamper-Resistant	20 A	MT163	-I, -W, -E, -B, -GY, -R, -T		
		15 A	M1626-SC	default (Brown),		
	Heavy-Duty, Split-Circuit	20 A	M1636-SC	I, W, E, B, G, R, T		
	Heavy-Duty, Split-Circuit,	15 A	MT162-SC	default (Brown),		
	Tamper-Resistant	20 A	MT163-SC	I, W, E, B, G, R, T		
		15 A	M1626-IG	default (Orange),		
5	Heavy-Duty, Isolated Ground	20 A	M1636-IG	I, W, E, G, R, T		
Decora Plus™	Heavy-Duty, Isolated Ground,	15 A	MT162-IG	default (Orange),		
Flus	Tamper-Resistant	20 A	MT163-IG	I, W, E, G, R, T		
	Heavy-Duty, Split-Circuit, Permanently	15 A	M1626-1C	default (Brown),		
	Marked Controlled, 1 receptacle	20 A	M1636-1C	I, W, E, B, G, R, T		
	Heavy-Duty, Split-Circuit, Permanently	15 A	MT162-1C			
	Marked Controlled, 1 receptacle, Tamper- Resistant	20 A	MT163-1C	default (Brown), I, W, E, B, G, R, T		
	Heavy-Duty, Permanently Marked	15 A	M1626-2S*	default (Brown),		
	Controlled, 2 receptacles	20 A	M1636-2S*	I, W, E, U, G, R, T, N		
	Heavy-Duty, Permanently Marked	15 A	MT162-2*	default (Brown),		
	Controlled, 2 receptacles, Tamper-Resistant		MT163-2*	I, W, E, BU, GY, R, T, GN		









\* Not Fed Spec Rated

Must use with MSTWL series wiring modules (sold separately) - see back cover for details

#### **COLOR LEGEND**

Brown	lvory	White	Black	Blue	Gray	Red	Lt. Almond	Green
base cat no		W	Е	B or U or BU	GY or G	R	Т	N or GN

Base color is Brown, for other colors add the appropriate color indicator to the base catalog number - Ex: MT563-2SW

## Lev-Lok<sup>®</sup> SmartLockPRO<sup>®</sup> GFCI Receptacles

FED SPEC RATED

Grade	Description	Rating	Default Cat. Number	Color Options	
	Extra Heavy-Duty, Self-Test,	15 A	MGFN1	default (Brown),	
Specification Grade	Feed-Through Terminals	20 A	MGFN2	-I, -W, -E, -GY, -R, -T	
	Extra Heavy-Duty, Tamper-Resistant,	15 A	MGFT1	default (Brown), -I, -W, -E, -GY, -R, -T	
	Self-Test, Feed-Through Terminals	20 A	MGFT2		
	Extra Heavy-Duty, Self-Test,	15 A	MGFN1-HG	default (Brown),	
Hospital	Feed-Through Terminals	20 A	MGFN2-HG	I, W, E, G, R, T	
Grade	Extra Heavy-Duty, Tamper-Resistant,	15 A	MGFT1-HG	default (Brown),	
	Self-Test, Feed-Through Terminals	20 A	MGFT2-HG	I, W, E, G, R, T	



MGFT2-HGW

## Lev-Lok® Receptacles with USB Ports

Grade	Description	Rating	Default Cat. Number	Color Options	
	Heavy-Duty, Tamper-Resistant,	15 A	M56AA	default (Brown), -I,	
Specification Grade	Two Type A USB Ports	20 A	M58AA	-W, -E, -B*, -GY, -R*, -T, -N*, -O*	
	Heavy-Duty, Tamper-Resistant,	15 A	M56AC	default (Brown), -I, -W, -E, -B*, -GY, -R*, -T, -N*, -O*	
	One Type A and One Type C USB Port	20 A	M58AC		
	Heavy-Duty, Tamper-Resistant,	15 A	M56AA-HG	default (Brown), I, W,	
Hospital Grade	Two Type A USB Ports	20 A	M58AA-HG	E, G, R, T	
	Heavy-Duty, Tamper-Resistant,	15 A	M56AC-HG	default (Brown), I, W,	
	One Type A and One Type C USB Port	20 A	M58AC-HG	E, G, R, T	

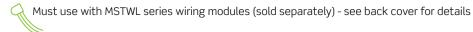
\* Special order items (minimum order quantities apply)

## Lev-Lok® Surge Protective Receptacles

Grade	Description	Rating	Default Cat. Number	Color Options
	Hoovy Duty Tomor Desistant	15 A	MT528	default (Brown), -I, -W, -E, -B, -GY, -T
Specification Grade	Heavy-Duty, Tamper-Resistant	20 A	MT538	default (Brown), -I, -W, -E, -B, -GY
	Heavy-Duty, Tamper-Resistant,	15 A	MT728	-I, -W, -E, -B, -T
	Audible Alarm	20 A	MT738	-I, -W, -E, -B
Hospital	Heavy-Duty, Tamper-Resistant,	15 A	MT828	-I, -W, -B, -R, -T
Grade	Audible Alarm	20 A	MT838	-I, -W, -B, -GY, -R



M58AA-HGW



#### **COLOR LEGEND**

Brown	lvory	White	Black	Blue	Gray	Red	Lt. Almond	Green	Orange
base cat no	I	W	Е	B or U or BU	GY or G	R	Т	N or GN	0

Base color is Brown, for other colors add the appropriate color indicator to the base catalog number - Ex: MGFN1-W

# Lev-Lok<sup>®</sup> Industrial Specification Grade Switches and Sensors TOGGLES ARE FED SPEC RATED

Style	Description	Rating	Default Cat. Number	Color Options	
	Extra Llague Duty Single Dala	15 A	M1201	default (Brown), -I, -W, -GY, -R	
	Extra Heavy-Duty, Single Pole	20 A	M1221	default (Brown), -I, -W, -E, -GY, -R, -T	
	Extra Heavy-Duty, Single Pole, Illuminated	15 A	M1201-LH	C (Clear), I, W	
	Extra Heavy-Duty, Single Pole, illuminated	20 A	M1221-LH	C (Clear), I, W, R	
	Extra Heavy-Duty, Single Pole,	15 A	M1201-L	default (Brown), I*	
	Tamper-Resistant	20 A	M1221-L	default (Brown), I*, W*, G*, R*	
To cool o	Extra Heavy-Duty, Single Pole, Antimicrobial Treated	20 A	AM120	-l, -W, -GY, -R	
Toggle		15 A	M1203	default (Brown), -I, -W, -GY, -R	
	Extra Heavy-Duty, 3-way	20 A	M1223	default (Brown), -I, -W, -E, -GY, -R, -T	
	Future I Ianuary Data a Quantum III. units atta d	15 A	M1203-LH		
	Extra Heavy-Duty, 3-way, Illuminated	20 A	M1223-LH	C (Clear), I, W	
	Extra Heavy-Duty, 3-way,	15 A	M1203-L	default (Brown), I*	
	Tamper-Resistant	20 A	M1223-L	default (Brown), I*, W*, G*, R*	
	Extra Heavy-Duty, 3-way, Antimicrobial Treated	20 A	AM320	-l, -W, -GY, -R	
		15 A	M5691	-I, -W, -GY, -T	
	Extra Heavy-Duty, Single Pole	20 A	M5621	default (Brown), -I, -W, -GY, -T, -R	
Decora	Extra Heavy-Duty, Single Pole, Illuminated	20 A	M5631	-I, -W, -T	
Plus™		15 A	M5693	-I, -W, -GY, -T	
	Extra Heavy-Duty, 3-way	20 A	M5623	default (Brown), -I, -W, -GY, -R, -T	
	Extra Heavy-Duty, 3-way, Illuminated	20 A	M5633	-I, -W, -T	







\* Indicator placed before "L"

Style	Description	Amp.	Default Cat. Number	Color Options
Occupancy Sensors	Passive Infrared (PIR)	Load - Incandescent/ Tungsten: 800 W @ 120 V Fluorescent: 1200 VA @ 120 V-2700 VA @ 277 V	MDS10-ID	I, W, E, G, T



Must use with MSPSW (single pole), M3WSW (three-way), or MSPSW-X (sensor) series wiring modules (sold separately) - see back cover for details

#### **COLOR LEGEND**

Brown	lvory	White	Black	Blue	Gray	Red	Lt. Almond	Green
base cat no		W	Е	B or U or BU	GY or G	R	Т	N or GN

Base color is Brown, for other colors add the appropriate color indicator to the base catalog number - Ex: M1221-W

#### leviton.com/levlok

For Receptacles, 20 A, 125 V Max.

# Lev-Lok® Modules



MSTWL-F

	Description	Module Color	Wire Type	Wire Colors	Cat. Number
	Stranded Wire Leads	White	THHN	Black, White, Green	MSTWL-A
	Stranded Wire Leads with Push Wire Connectors (4-Port Connector)	White	THHN	Black, White, Green	MSTWL-WST
	Dual Module for 2-Gang Applications with Leads Pre-Installed in Push Wire Connectors	White	THHN	Black, White, Green	MSTWL-WTK
9	Stranded Wire Leads with Push Wire Connectors	White	THHN	Black, White, Green	MSTWL-WT6**
	Stranded Wire Leads with Push Wire Connectors	Red	THHN	Black, White, Green	MSTWL-RT6**
	Stranded Wire Leads for Emergency Circuits	Red	THHN	Black, White, Green	MSTWL-R
	Stranded Wire Leads for Isolated Ground Circuits	Orange	THHN	Black, White, Green	MSTWL-IG
	Stranded Wire Leads with Push Wire Connectors for Isolated Ground Circuits	Orange	THHN	Black, White, Green	MSTWL-WIG
ΓK	Solid Wire Leads	White	THHN	Black, White, Green	MSTWL-SDA
	Solid Wire Leads for Isolated Ground Circuits	Orange	THHN	Black, White, Green	MSTWL-SIG
	Solid Wire Leads with Push Wire Connectors (4-Port Connector)	White	THHN	Black, White, Green	MSTWL-WSD
	Solid Wire Leads with Push Wire Connectors	White	THHN	Black, White, Green	MSTWL-WD6**
	Stranded Wire Leads for Low Leakage Circuits	White	XHHW-2	Orange, Brown, Green/Yellow <sup>‡</sup>	MSTWL-XA*
	Stranded Wire Leads for Low Leakage Circuits (For use in isolated power areas to comply with NEC 517.160)	White	XHHW-2	Brown/Yellow, Orange/Blue, Green/Yellow <sup>‡</sup>	MSTWL-XI*
	Stranded Wire Leads for Low Leakage Circuits	White	XHHW-2	Black, White, Green/Yellow	MSTWL-XN*

\* Add suffix of 0 for 6", 1 for 12", 2 for 24" or 3 for 36" long leads. Please allow 4 to 6 weeks for delivery.

\*\* 6-port connector only on ground lead. 4-port connector on the hot & neutral leads. Special order only configurations. \* Wire order is hot, neutral, ground.



MSTWL-SIG

### For Single Pole Switches, 20 A, 347 V Max.

Stranded Wire Leads	Yellow	THHN	Black, Black, Green	MSPSW-ST
Stranded Wire Leads with Push Wire Connectors	Yellow	THHN	Black, Black, Green	MSPSW-WST
Solid Wire Leads	Yellow	THHN	Black, Black, Green	MSPSW-SD
Stranded Wire Leads	Yellow	THHN	Brown, Brown, Green	MSPSW-7ST
Solid Wire Leads	Yellow	THHN	Brown, Brown, Green	MSPSW-7SD



## For 3-Way Switches, 20 A, 347 V Max.

Stranded Wire Leads	Yellow	XHHW-2	Black, Red, Red, Green	M3WSW-ST
Stranded Wire Leads with Push Wire Connectors	Yellow	XHHW-2	Black, Red, Red, Green	M3WSW-WST
Stranded Wire Leads for 277V Lighting Applications	Yellow	XHHW-2	Brown, Yellow, Yellow, Green	M3WSW-7ST
Solid Wire Leads	Yellow	XHHW-2	Black, Red, Red, Green	M3WSW-SD

### For Occupancy Sensors, 20 A, 347 V Max.

St	randed Wire Leads	Yellow	THHN	Black, Blue, Green	MSPSW-XST
Sc	lid Wire Leads	Yellow	THHN	Black, Blue, Green	MSPSW-XSD

MSPSW-XST

Visit our Website at: www.leviton.com/levlok email: commercial@leviton.com Q-360U 080923

#### Leviton Manufacturing Co., Inc. 201 N Service Rd, Melville, NY 11747 Telephone: 1-800-323-8920 • FAX: 1-800-832-9538 Tech Line: 1-800-824-3005 (M-F 8AM-10PM; Sat 9AM-7PM; Sun 9AM-5PM)



 $\ensuremath{\mathbb{C}}$  2023 Leviton Manufacturing Co., Inc. All rights reserved.