

Smart Ceiling Mount 0-10V Dimming Room Controllers (SRC)

Easy-to-Install Self-Contained Lighting Control Solution







Multi-Tech Room







Status Screen



Daylighting Screen

Description

The Leviton exclusive Smart Ceiling Mount Room Controller (SRC) offers high performance, code compliant, advanced room configuration in one easy-to-install device. Installers can download the Smart Sensor App for quick-and-easy room configuration with any iOS or Android device.

The SRC's features meet advanced design requirements for standalone occupancy/vacancy sensing, dimming and daylight harvesting applications, offering easy configuration and operational testing for one or two 0-10V dimming zones, options for one or two daylight harvesting zones, partial-ON, partial-OFF, area control, demand response, plug load or receptacle control, and UL924 emergency lighting.

Easy Room Configuration

SRC allows you to configure the sensor based on how the space is used and to meet energy code requirements. All of the configuration is done using the Smart Sensor App. The Leviton Smart Sensor App is compatible with both Android and iOS smartphones or tablets. The app is easy to use with simple, intuitive on-screen menu options.

- Automatic Daylight Harvesting Calibration (AutoCal)
- Passive infrared (PIR) and ultrasonic (U/S) sensor sensitivity adjustments to reduce false ONs and false OFFs
- Ability to wirelessly network with other SRC and Smart Ceiling Mount Sensors to expand FOV coverage
- Define inputs as manual control, demand response, or emergency lighting
- PLVSW Low Voltage Keypads and SBK00 Wireless Switch and Dimmer can be used in manual-ON applications

Features

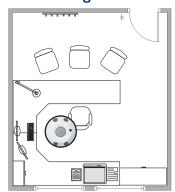
Light Pipe

- Can be used to comply with IECC, ASHRAE 90.1. and 2022 Title 24, Part 6 requirements:
 - Occupancy/vacancy sensing
 - 0-10V dimming
 - Daylight harvesting
 - · Partial-ON, partial-OFF
 - Demand response
 - Plug load or receptacle control
- Available in 450 to 2,000 square foot field-of-view units
- All configuration is done using the Smart Sensor App
- For larger spaces, up to five Smart Ceiling Mount Room Controllers and Smart Ceiling Mount Sensors can be connected wirelessly to expand the FOV up to 10,000 sq ft
- Passive infrared (PIR) and multi-tech (PIR + ultrasonic) models
- Manual area control available for 3-way/multi-way applications with the PLVSW Low Voltage Keypads or SBK00 Wireless Switch and Dimmer (must all be same style)
- Manual control for independent dimming zones (dim primary and secondary daylighting zones up and down independently)
- For dual relay models (ACY15-DIW and ACY20-DMW), two keypads can be connected for manual control of each relay/lighting zone
- UL924 listed for emergency lighting:
 - Can be connected to BMS (Building Management System) or any contact closure to force the lights full ON in case of emergency
- AutoCal feature—Digital Daylighting Level automatically calibrates photocell to specified lighting design
- Simplified daylight harvesting control of primary and secondary daylighting zones with full range 0-10V dimming
 - Primary zone dimmed up and down from photocell
 - Secondary zone dimmed up and down with offset from primary
- Two light pipes are included for both open (angled) and closed loop (flat and angled) daylight harvesting
 - The angled light pipe provides directional fine tuning and alignment to natural light source for closed loop applications
- Includes two interchangeable lenses for 8-12' mounting heights and 13-20' mounting heights as well as aisleway masks

Features (Cont'd)

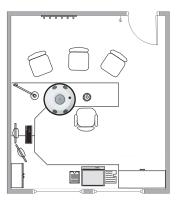
- Ladderless Commissioning™ and programming through Bluetooth-enabled iOS or Android smart devices
- Visual RGB LED indicator for status and troubleshooting
- · Scheduling:
 - Change level, operating mode, daylighting mode (based on day of week and/or time of day)
- Easily test room configuration using a smart device as a calibration, measurement and testing tool
- Connect an OPP20 Power Pack to a two circuit room controller for a plug load control solution
- Industry-exclusive H.I.S. (High Inrush Stability) technology
 - Tested to 1.2 million switching cycles under standard loads
 - Zero-crossing circuitry for extended life of the relay
 - Latching relay provides dependability and robust performance for all load types
- Industry-exclusive "fail safe" circuitry: in the event of product failure, return-to-close feature causes the relay to default ON which eliminates life safety concerns

Placement Diagrams



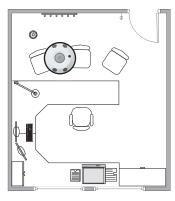
Open Loop Mode

- Angled light pipe
- Mounted within
 4 feet of window



Closed Loop Mode

- Flat light pipe
- Mounted 6-8 feet from window or within the primary daylighting zone
- Mounted above work surface



Closed Loop Mode

- Angled light pipe is angled toward work surface
- Mounted 12 feet from window
- Mounted in location optimized to prevent false occupancy triggers

App Features

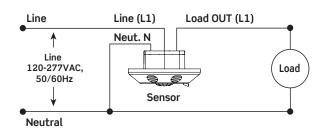
Download the Smart Sensor App to an iOS or Android smart device and pair to the SRC using Bluetooth technology.

- Create custom templates for quick multi-room replication of room controller settings
- Select between auto-ON/auto-OFF and manual-ON/auto-OFF
- Enable/disable partial-ON and partial-OFF and set the partial-ON and partial-OFF levels
- Set occupancy sensor time-out
- Set secondary timer for partial-OFF to full-OFF state
- Enable/disable receptacle/HVAC control for secondary relay
- Initiate field-of-view walk test
- Select sensing technology for either PIR, U/S or multi-tech (PIR and U/S)
 - Set PIR or U/S sensitivity independently
- Monitor status of all inputs
 - Integrated occupancy sensor(s)
 - Integrated photocell
 - Local wall keypad
 - Plug load
 - Emergency UL924
 - Demand response
- Enable 24 hour automatic daylight harvesting calibration
- Set the offset of the secondary daylighting zone based off the primary daylighting zone
- Daylight harvesting adjustments: open loop, closed loop, increase/decrease DDL, fade rate, dim to min, dim to OFF
- Manually adjust DDL set point to fine tune for room type after auto-configuration
- Over-the-Air (OTA) updates: allows user to update SRC firmware in the field via the App
- Reset to factory defaults

Wiring Diagrams

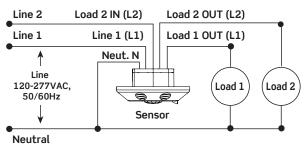
Single Relay Models

Line Voltage



Dual Relay Models

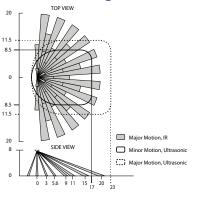
Line Voltage (both lines MUST be fed from the same phase)

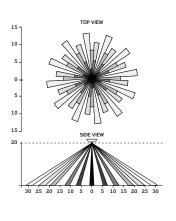


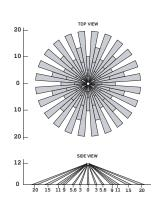
0-10V runs CLASS 1 or CLASS 2 per NEC standards

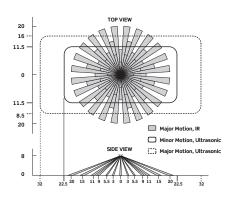


Field of View Diagrams









AC705-DMW (Extended Range Lens - Black)

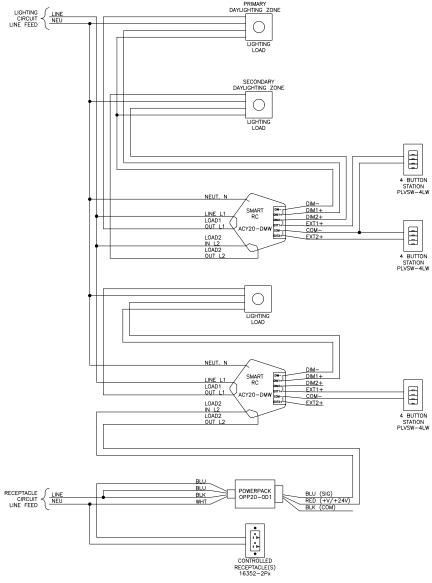
ACY15-DIW (Mid-Range Lens - Red)

ACY15-DIW (Extended Range Lens - Black)

ACY20-DMW Multi-Tech Models (Extended Range Lens - Black)

Application Diagram

Classroom

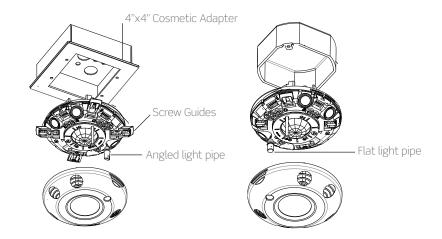


Leviton Manufacturing Co., Inc. Lighting & Controls

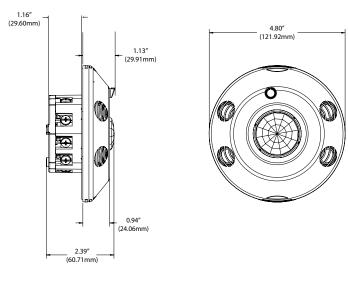
10385 SW Avery Street, Tualatin, OR 97062 **tel** 800-736-6682 **tech line** (6:00AM-4:00PM PT Mon-Fri) 800-959-6004 ©2024 Leviton Manufacturing Co., Inc. All rights reserved. Subject to change without notice.

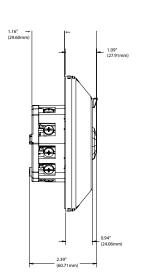
Installation

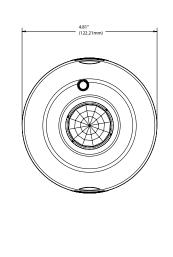
- Easy installation into junction boxes with Leviton-exclusive screw guides, coasters and terminal blocks
- Front cover snaps on and off for ease of installation
- Sensors conveniently mount to a standard 4" x 4" square or octagon electrical box per NEC standards. The square junction box requires a mud ring
- Color matching via paintable front cover does not affect warranty as long as the room controller is properly masked



Dimensions







Multi-Tech Occupancy Sensor

PIR-Only Occupancy Sensor

Wireless Companion Switch and Dimmer* and Low Voltage Keypads**











PLVSW-2LW

^{*}Available in switching or dimming. See ordering information for more information.

^{**}Available in 1, 2, and 4 button options. See ordering information or the Low Voltage Keypads data sheet for more information.

Product Data ACxxx-Dxx



Specifications

Electrical	120V	277V	
Input Voltage	120V 50/60Hz	277V 50/60Hz	
Current Consumptions	8A, LED/Electronic Ballast/LED Driver, 800W (VA), Tungsten, Ballast, 1/4 HP	5A, LED/Electronic Ballast/LED Driver, 1,200W (VA), Ballast, 1/3 HP	
Low Voltage Wiring	Class 2 0-10V Wiring		
	18 gauge stranded recommended, 0-10V sinking 50mA max		
	Class 2 Low Voltage Wiring		
	18 gauge stranded recommended, maximum wiring: 500 feet total system, 0-28VDC, 2mA-50mA		
General			
Daylighting Zones	Single and dual zone daylighting available		
Dimming Area Control	Single area control (independently control primary and secondary daylighting zones)		
Field of View	PIR	MT	
rieta or view	450 sq ft to 1,500 sq ft with included lenses	500 sq ft and 2,000 sq ft	
Ultrasonic Frequency	32 Khz		
Photocell	0-200FC (0-2,000 LUX)		
Wireless			
Bluetooth	2.4 Ghz, 50ft max		
Environmental			
Operating Temperature	32 to 104°F (0 to 40°C)		
Storage Temperature	-15 to 160°F (-26 to 71°C)		
Relative Humidity	0-90% non-condensing		
Other			
Energy Codes	Can be used to comply with IECC, ASHRAE 90.1, and 2022 Title 24, Part 6 occupancy/vacancy sensing, 0-10V dimming, partial-ON, partial-OFF, daylight harvesting, demand response and plug load or receptacle control requirements		
Listings	UL773A (Occupancy Standard), UL924 (Emergency Equipment), cUL Listed, NOM Certified, RoHS Compliant, NY LLC48 Compliant		
Warranty	5-Year Limit	ed Warranty	



Ordering Information

Cat. No.	Description	
ACY15-DIW	Smart Ceiling Mount Room Controller, PIR, 0-10V dimming, 2-zone, 450-1,500 sq ft coverage, 120-277VAC	
AC705-DMW	Smart Ceiling Mount Room Controller, Multi-tech, 0-10V dimming, 1-zone, 500 sq ft coverage, 120-277VAC	
ACY20-DMW	Smart Ceiling Mount Room Controller, Multi-tech, 0-10V dimming, 2-zone, 2,000 sq ft coverage, 120-277VAC	
Smart Sensor App	Download for free from Google Play or the Apple App Store	

Wireless Companion Switch and Dimmer	
Cat. No.	Description
SBK00-CSW	Wireless Companion Switch, Battery powered, White
SBK00-CDW	Wireless Companion Dimmer, Battery powered, White

OBINOO OBIV	Whetess companion birtiner, battery powered, write	
Low Voltage Keypads		
Cat. No.	Description	
PLVSW-1LW	Low Voltage Keypad, 1-button ON/OFF controller for use with Smart Ceiling Mount Room Controllers and Smart Ceiling Mount Sensors	
PLVSW-2LW	Low Voltage Keypad, 2-button ON/OFF controller for use with Smart Ceiling Mount Room Controllers and Smart Ceiling Mount Sensors	
PLVSW-4LW	Low Voltage Keypad, 4-button ON/OFF controller for use with Smart Ceiling Mount Room Controllers and Smart Ceiling Mount Sensors	
RDGSW-1Ex*	1-button Color Change Kit (blank)	
RDGSW-2Ex*	2-button Color Change Kit (blank)	
RDGSW-4Ex*	4-button Color Change Kit (blank)	
RDGSW-1Fx*	1-button Custom Engraved Color Change Kit	
RDGSW-2Fx*	2-button Custom Engraved Color Change Kit	
RDGSW-4Fx*	4-button Custom Engraved Color Change Kit	

^{*}Replace x to indicate color: White (W), Ivory (I), Light Almond (T), Gray (G), Black (E) and Red (R). Color change kits are blank and available for custom engraving for button markings.

Leviton Manufacturing Co., Inc. Lighting & Controls

10385 SW Avery Street, Tualatin, OR 97062 tel 800-736-6682 tech line (6:00AM-4:00PM PT Mon-Fri) 800-959-6004

Leviton Manufacturing Co., Inc. Global Headquarters

201 North Service Road, Melville, NY 11747-3138 tel 800-323-8920 tech line (8:00AM-10:00PM ET Mon-Fri, 9:00AM-7:00PM ET Sat, 9:00AM-5:00PM ET Sun) 800-824-3005