

The Lumina™ RF Standalone Room Control System delivers a scalable solution for code-compliant wireless lighting controls for conference rooms.

Lumina RF Standalone Room Controls deliver wireless control for any on/off, 0-10V and phase cut dimming application. This scalable wireless solution provides the flexibility to easily build a system to meet the unique lighting needs of any space.

Start with a Room Controller for simple switching, dimming and scene control. Then add additional components for multi-location control, occupancy/vacancy sensing, daylight harvesting and more. For additional convenience, the system is configured using the Lumina RF Standalone App—the only setup tool needed.









CHALLENGE

Facility Manager wants to retrofit fluorescent lighting with an LED solution and increase control capabilities.

- Need for cost-effective LED retrofit with compatible controls
- Space requires dimming and scene control
- Must comply with IECC, ASHRAE 90.1 and 2019 Title 24, Part 6 requirements

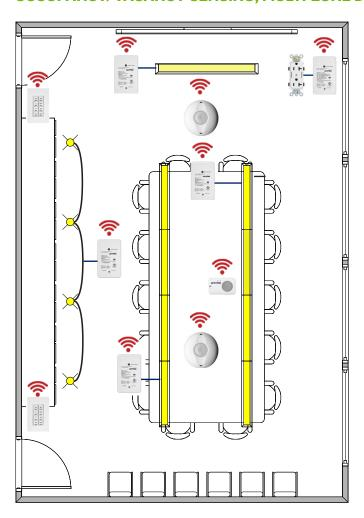
SOLUTION

Lumina RF Room Controls create a simple energy and labor saving lighting retrofit solution.

- Room Controllers and Load Control Devices add wireless dimming and scene control capabilities
- Lumina RF Standalone App provides easy configuration and commissioning
- Can be used to comply with IECC, ASHRAE 90.1 and 2019 Title 24, Part 6 space/area control, dimming, occupancy/vacancy sensing, automatic shutoff, multi-zone daylight harvesting and receptacle control requirements



LUMINA RF STANDALONE 0-10V DIMMING AND SCENE CONTROL WITH OPTIONAL OCCUPANCY/VACANCY SENSING, MULTI-ZONE DAYLIGHT HARVESTING AND RECEPTACLE CONTROL

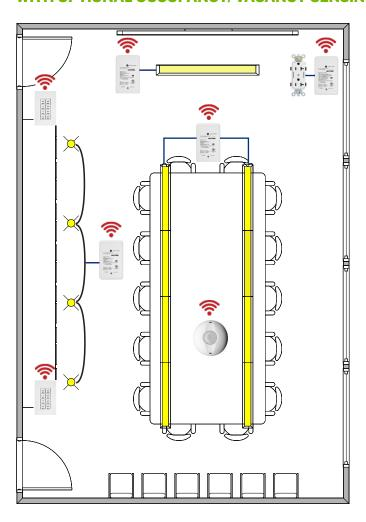


WHAT YOU WILL NEED

LUMINA RF STANDALONE 0-10V DIMMING AND SCENE CONTROL		QTY
411	Lumina RF Keypad Room Controller DLDNK-08W Coordinates all the energy management functions in a space and provides dimming and scene control; custom engraving available	2
TOO P	Lumina RF 10A, 0-10V Dimming Power Pack LU107-DNW* Provides wireless control of any 0-10V lamp or fixture	4
	ADD OPTIONAL OCCUPANCY/VACANCY SENSING Lumina RF Wireless PIR Occupancy Sensor ZSC15-INW Detects occupancy or vacancy in the space to automatically turn lights ON/OFF	2
Levrioi	ADD OPTIONAL DAYLIGHT HARVESTING Lumina RF Wireless Photocell LURPC-01W Measures ambient light in the space and maintains lights at a target level	1
	ADD OPTIONAL RECEPTACLE CONTROL Lumina RF 20A ON/OFF Switching Power Pack LU20S-DNW Provides wireless ON/OFF control for plug and motor loads; use with Leviton Marked "Controlled" Receptacles	1
	ADD OPTIONAL RECEPTACLE CONTROL Marked "Controlled" Receptacles 16352-2PW Provides receptacle or plug load control	Varies

^{*} Not required if using approved ZigBee-enabled lamps and fixtures. Contact factory for more information.

LUMINA RF STANDALONE SWITCHING AND SCENE CONTROL WITH OPTIONAL OCCUPANCY/VACANCY SENSING AND RECEPTACLE CONTROL

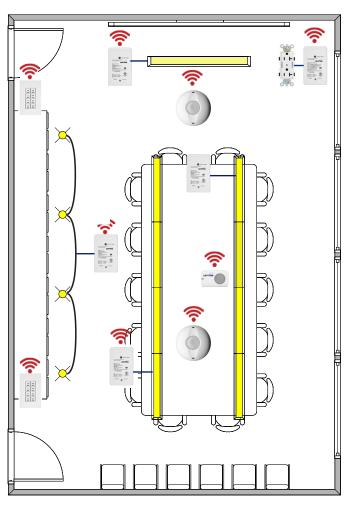


WHAT YOU WILL NEED

UMINA RF	MINA RF STANDALONE SWITCHING AND SCENE CONTROL	
101	Lumina RF Keypad Room Controller DLDNK-08W Coordinates all the energy management functions in a space and provides dimming and scene control; custom engraving available	2
STORY BOOK	Lumina RF 20A ON/OFF Switching Power Pack LU20S-DNW* Provides wireless ON/OFF control for plug and motor loads	3
	ADD OPTIONAL OCCUPANCY/VACANCY SENSING Lumina RF Wireless PIR Occupancy Sensor ZSC15-INW Detects occupancy or vacancy in the space to automatically turn lights ON/OFF	1
THE CONTROL OF THE CO	ADD OPTIONAL RECEPTACLE CONTROL Lumina RF 20A ON/OFF Switching Power Pack LU20S-DNW Provides wireless ON/OFF control for plug and motor loads; use with Leviton Marked "Controlled" Receptacles	1
	ADD OPTIONAL RECEPTACLE CONTROL Marked "Controlled" Receptacles 16352-2PW Provides receptacle or plug load control	Varies

^{*} Not required if using approved ZigBee-enabled lamps and fixtures. Contact factory for more information.

LUMINA RF STANDALONE PHASE CUT DIMMING AND SCENE CONTROL WITH OPTIONAL OCCUPANCY/VACANCY SENSING, MULTI-ZONE DAYLIGHT HARVESTING AND RECEPTACLE CONTROL



WHAT YOU WILL NEED

LUMINA RF	STANDALONE PHASE CUT DIMMING AND SCENE CONTROL	QTY
	Lumina RF Keypad Room Controller DLDNK-08W Coordinates all the energy management functions in a space and provides dimming and scene control; custom engraving available	2
trong ————————————————————————————————————	Lumina RF 800W Phase Cut Dimming Power Pack LU04P-1NW* Provides wireless control of any phase cut dimming lamp or fixture	4
	ADD OPTIONAL OCCUPANCY/VACANCY SENSING Lumina RF Wireless PIR Occupancy Sensor ZSC15-INW Detects occupancy or vacancy in the space to automatically turn lights ON/OFF	2
LEVYTON	ADD OPTIONAL DAYLIGHT HARVESTING Lumina RF Wireless Photocell LURPC-01W Measures ambient light in the space and maintains lights at a target level	1
To the second se	ADD OPTIONAL RECEPTACLE CONTROL Lumina RF 20A ON/OFF Switching Power Pack LU20S-DNW Provides wireless ON/OFF control for plug and motor loads; use with Leviton Marked "Controlled" Receptacles	1
	ADD OPTIONAL RECEPTACLE CONTROL Marked "Controlled" Receptacles 16352-2PW Provides receptacle or plug load control	Varies

^{*} Not required if using approved ZigBee-enabled lamps and fixtures. Contact factory for more information.

Leviton Manufacturing Co., Inc. Lighting & Controls 20497 SW Teton Avenue, Tualatin, OR 97062 tel 503-404-5500 tech line (8:30AM-7:30PM ET Mon-Fri) 800-824-3005



© 2020 Leviton Manufacturing Co. Inc. All rights reserved. Subject to change without notice.

