

D4200 Room Combine

The Leviton D4200 architectural lighting controller puts total lighting control at your finger tips. The simple Combine Station allows a quick and out of the box solution for combining rooms.

Description

- Provide affordable Room Combine capabilities with an out of the box solution
- Minimal Programming required to work
- 5 common room configurations
- Customizable if necessary

D₄200 Combine Stations Work With

- D4200 LCD Stations (up to 4 Masters)
- a-2000 Dimming Panels
- i Series e Dimming Racks
- Any DMX Dimming Rack in conjunction with a NPC XP or DLR
- D4200 Entry Stations
- Luma-Net Hub

SPECIFICATIONS Operating Voltage

- Low-voltage type Class 2 (PELV), 10VDC to 15VDC.
- Lightning Strike Protection: Meets ANSI/IEEE standard 62.41-1980. Can withstand voltage surges of up to 6000V and current surges up to 3000A.

Appearance

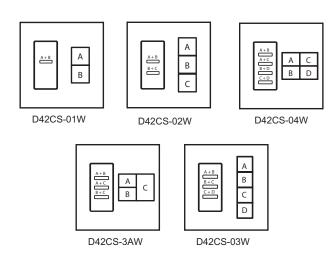
- Faceplate snaps-on and shows no visible means of attachment.
- Available colors: White base with white door White base with black translucent door. LED's are visible through the translucent door.

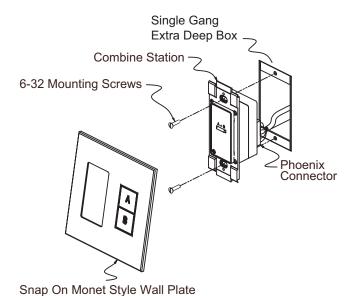
Environment

- LV221 features rocker on/off with bright/dim capabilities
- LV230 features on/off button with raise/lower slider
- Designer Decora styling enhances any décor
- Can be used with stand-alone or networked miniZ system
- Easy to find lighted button

Additional Features

 You can add up to 127 devices (LCD Stations, Entry Stations, Hubs, Combine/Closure Interface) on a data run.





data run.



D4200 Room Combine

Luma-Net® III

Pull low-voltage Class 2 (PELV) wiring for system communications.

- Must be daisy chained, station to station
- Must be less than 2000 feet (600m)
- Must be run separately from line (mains) voltage
- The cable should not pass near any source of electrical noise such as fluorescent circuits or motor wiring. Avoid close proximity to any AC wiring. All control/power wiring must be in conduit.

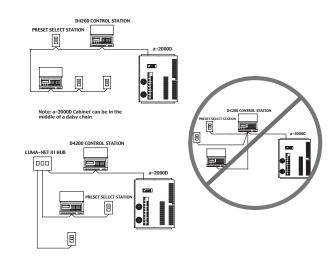
Luma-Net® Wire Recommendation

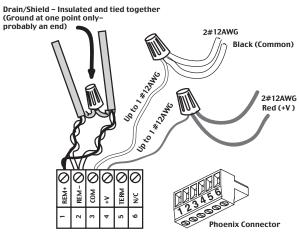
- See Table for recommended Wire Types
- Use RS485 compatible cable for the communications.
 It is recommended that a cable with 2 Twisted Pair,
 24 AWG, stranded conductors be used. The spare pair is for future uses.
- Capacitance of wire shall be 12pF/ft. or less
- Nominal Impedance of wire shall be between 100-120 ohms
- A second pair (#14 AWG stranded or larger) is required for the power.
- Drain/Shields to be tied together, insulated and grounded (on one point only)!
- We strongly recommend the use of either Belden 9829 or Belden 9729 for the Luma-Net wire runs.

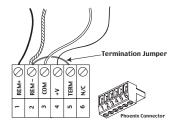
Luma-Net® Recommended Wire

Manufacturer	Catalog Number	# of Pairs
Belden	9729, 9829	2
Belden	9841	1
Belden	88102	2 (Plenum Rated)
Alpha	6222C	1
Alpha	6412	1

At the last control station or dimmer cabinet on both ends of the run, a small jumper wire must be run from the terminal labeled "Rem-" to the terminal marked "Term" on that last station. This jumper wire properly terminates the digital communications lines at the end of the line.







Luma-Net® Wiring with Termination Jumper

Leviton Manufacturing Co., Inc. Lighting & Energy Solutions

20497 SW Teton Avenue, Tualatin OR 97062

Telephone: 1-800-736-6682 • FAX: 503-404-5594 • Tech Line (6:00AM-4:00PM P.S.T. Monday-Friday): 1-800-959-6004

Leviton Manufacturing of Canada, Ltd.

165 Hymus Boulevard, Pointe Claire, Quebec HgR 1Eg • Telephone: 1-800-469-7890 • FAX: 1-800-563-1853

Leviton S. de R.L. de C.V.

Lago Tana 43, Mexico DF, Mexico CP 11290 • Tel. (+52) 55-5082-1040 • FAX: (+52) 5386-1797 • www.leviton.com.mx